

# **Daily Derivatives & Market Report**

CONTENTS				
Page No.	Particulars			
2	Market Summary			
3	Nifty Futures – Derivatives Snap			
4	Bank Nifty Futures – Derivatives Snap			
5	Activity in Nifty Options			
6	What do Nifty Technical suggest			
7	Derivative Analysis			
8	Disclaimer			

# Index Trend Analysis

Pivot(Daily)	Close	S2	<b>S</b> 1	Pivot	R1	R2	Daily	Weekly	Monthly
Nifty	11576	11514	11545	11596	11626	11677	Neutral	Buy	Buy
Sensex	38565	38324	38445	38639	38759	38953	Neutral	Buy	Buy
Nifty Futures	11590	11518	11554	11609	11645	11700	Neutral	Buy	Buy
Bank Nifty	29480	29163	29321	29614	29772	30065	Neutral	Buy	Buy
CNX IT	16166	16036	16101	16147	16212	16259	Buy	Buy	Buy
CNX Midcap	17779	17614	17697	17779	17862	17945	Neutral	Buy	Buy
CNX Small Cap	6520	6447	6483	6540	6576	6633	Neutral	Neutral	Neutral



#### Market Summary

Domestic Indices	Close	Points	% Chg
SENSEX	38564.9	-80.3	-0.2
NIFTY	11576.0	-18.5	-0.2
MIDCAP	15153.1	5.3	0.0
SMLCAP	14785.3	-19.0	-0.1
BSEFMC	11847.2	29.3	0.3
AUTO	19582.3	-262.5	-1.3
POWER	2006.8	-12.9	-0.6
REALTY	2035.3	-8.9	-0.4
BSE IT	15702.3	51.6	0.3
BANKEX	33163.3	-196.0	-0.6
OILGAS	14640.7	112.4	0.8
METAL	11326.7	-61.7	-0.5

Currency Futures	Close	Pre. Pts	% Chg
26-Apr-19 EUR-INR	78.44	78.50	-0.08
26-Apr-19 USD-INR	69.67	69.72	-0.08
26-Apr-19 GBP-INR	90.67	90.63	0.04
26-Apr-19 JPY-INR	62.33	62.37	-0.06

Advance/ Decline	Adv	Dec	Un Ch.
NSE	735	1079	109
BSE	1097	1437	146

FII/DII Capital Mkt*	Buy	Sell	Net
FII	3508	3746	(237)
DII	2933	2735	198

\*NOTE: - FII AND DII data figure is provisional

## Market Commentary

Indian equities gave up their all gains to end Tuesday's session in red terrain, with Sensex and Nifty breaching their crucial psychological levels of 38,600 and 11,600, respectively. After a positive start, markets managed to keep their heads above water for the most part of the session, taking support from a private report stating that sales of Indian junk bonds have made a big comeback in 2019, almost tripling to hit a five-year high, boosted by a risk-on rally prompted by a dovish US Federal Reserve that has given the Asia market a record start to the year. Indian companies have sold \$3.7 billion in high-yield, or junk-rated, bonds so far this year, an increase of 187% from 2018. Investors were encouraged as the Reserve Bank of India (RBI) is set to inject long-term liquidity worth \$5 billion into the banking system through dollar-rupee buy-sell swap for a tenure of three years, the second such auction within a month. The RBI's dollar-rupee swap auction would help absorb dollar inflows that could make the rupee stronger.

On the global front, European markets were trading in red, as Denmark's consumer confidence weakened in April. The survey data from Statistics Denmark showed that the consumer confidence index fell to 3.7 in April from 3.8 in March. The index measuring consumers' view regarding the past economic situation in Denmark rose to 5.9 in April from 5.0 in the previous month. Asian markets ended in green, after Taiwan's unemployment rate fell slightly in March. The Directorate General of Budget Accounting & Statistics or DGBAS reported that the jobless rate dropped to an unadjusted 3.68 percent in March from 3.72 percent.

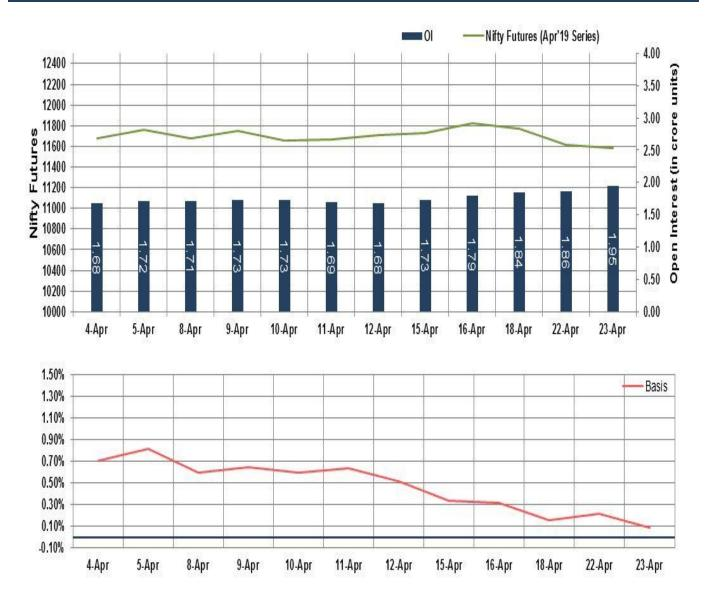
## Market Turnover & FII Derivative Data

Market TO	Current	Previous	Net%
BSE CASH	2273	2466	(8)
NSE CASH	29531	27099	9
NSE FO	1189019	847297	40

FII Derivatives	Buy	Sell	Net
Ind. Futures	9065	7271	1794
Ind. Options	231935	231651	284
Stk. Futures	35877	35684	193
Stk. Options	6640	6486	154

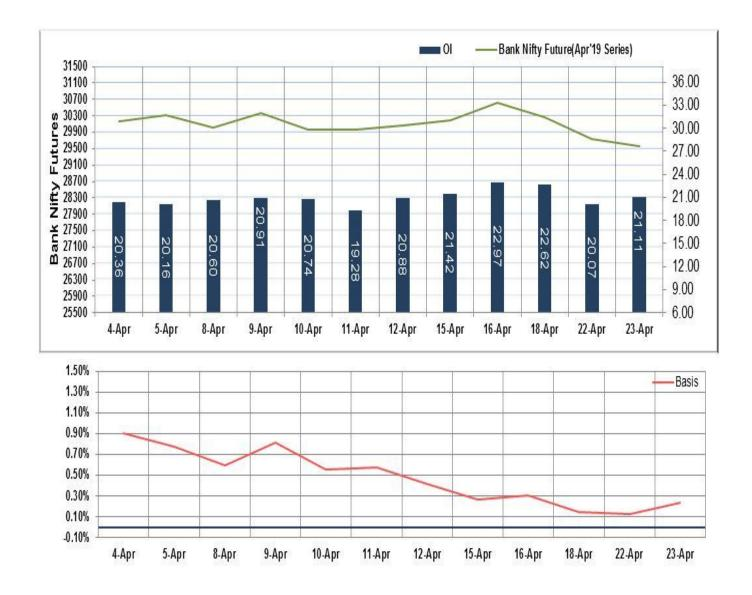


# Nifty Futures



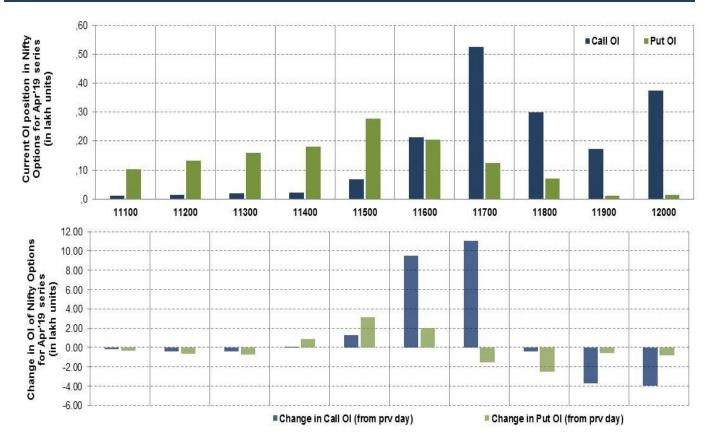


# Bank Nifty Futures





# Nifty Options



Note – Change in OI of Nifty Options refers to change from previous trading day Source-NSE, SIHL Derivatives Research (Institutional Equities)

- → Among Nifty calls 11,700 SP from the Apr month expiry was the most active call with an addition of 1.10 million in open interest.
- → Among Nifty puts, 11,500 SP from the Apr month expiry was the most active put with an addition of 0.31 million open interests.
- → The maximum OI outstanding for Calls was at 11,700 SP (5.26mn) and that for Puts was at 11,500 SP (2.76mn)



## Nifty Technical & Indices Levels



Nifty Cash prices have settled at 11575.95 down by 0.16 percent from the previous close. On the upper side it has resistance of 11650 and 11700 levels, while lower side it has support of 11550 and 11500 levels. Intraday traders should be cautious and take position accordingly.



Fresh Longs ↑ Open Interest ↑ Price								
Scrip	Prev. Ol	Cur. OI	% Chg. Ol	LTP	Price % Chg			
-	-	-	-	-	-			
-	-	-	-	-	-			
-	-	-	-	-	-			
-	-	-	-	-	-			
Short-Covering + Open Interest	Price							
Scrip	Prev. Ol	Cur. OI	% Chg. Ol	LTP	Price % Chg			
GRASIM	7,342,500	4,326,750	-41.07	869.55	0.59			
GLENMARK	2,925,000	1,649,000	-43.62	631.15	0.68			
RELINFRA	8014500	4460300	-44.35	115.55	3.17			
VOLTAS	3910000	2087000	-46.62	622.55	1.72			
Fresh Shorts + Open Interest + P								
Scrip	Prev. OI	Cur. OI	% Chg. Ol	LTP	Price % Chg			
-	-	-	-	-	-			
-	-	-	-	-	-			
-	-	-	-	-	-			
-	-	-	-	-	-			
Long Unwinding + Open Interest	↓Price	·						
Scrip	Prev. OI	Cur. OI	% Chg. Ol	LTP	Price % Chg			
INFRATEL	4,514,000	2,568,000	-43.11	294.70	-1.93			
MFSL	1,875,600	1,053,600	-43.83	433.45	-0.55			
BOSCHLTD	133,230	74,700	-43.93	17970.35	-0.66			
IDBI	22,560,000	12,340,000	-45.30	42.40	-0.35			



#### Disclaimer:

The Information provided by SMS or in newsletter or in any document has been prepared by Shah Investor's Home Ltd (SIHL). The Information provided by SMS or in newsletter does not constitute an offer or solicitation for the purchase or sale of any financial instrument or as an official confirmation of any transaction. The information contained herein is from publicly available data or other sources believed to be reliable, but we do not represent that it is accurate or complete and it should not be relied on as such. SIHL or any of its affiliates/ group companies shall not be in any way responsible for any loss or damage that may arise to any person from any inadvertent error in the information contained in this report or SMS. This Information provided by SMS, reports or in newsletter is provided for assistance only and is not intended to be and must not alone be taken as the basis for an investment decision. The user assumes the entire risk of any use made of this information. Each recipient of this Information provided by SMS, report or in newsletter should make such investigation as it deems necessary to arrive at an independent evaluation of an investment in the securities of companies referred to in this information provided by SMS, report or in newsletter should make such investigation as it deems necessary to arrive at an independent evaluation of an investment in the securities of companies referred to in this information provided by SMS, report or in newsletter (including the merits and risks of such investment. The investment discussed or views expressed may not be suitable for all investors. This information is strictly confidential and is being furnished to you solely for your information.

The information should not be reproduced or redistributed or passed on directly or indirectly in any form to any other person or published, copied, in whole or in part, for any purpose. The information provided by report or SMS is not directed or intended for distribution to, or use by, any person or entity who is a citizen or resident of or located in any locality, state, country or other jurisdiction, where such distribution, publication, availability or use would be contrary to law, regulation or which would subject SIHL and affiliates/ group companies to any registration or licensing requirements within such jurisdiction. The distribution provided by SMS or in newsletter in certain jurisdictions may be restricted by law, and persons in whose possession this Information provided by SMS, report or in newsletter is as of the date of the issue date of report or the date on which SMS provided and there can be no assurance that future results or events will be consistent with this information. This information is subject to change without any prior notice. SIHL reserves the right to make modifications and alterations to this statement as may be required from time to time. However, SIHL is under no obligation to update or keep the information current.

Nevertheless, SIHL is committed to providing independent and transparent recommendation to its client and would be happy to provide any information in response to specific client queries. Neither SIHL nor any of its affiliates, group companies, directors, employees, agents or representatives shall be liable for any damages whether direct, indirect, special or consequential including lost revenue or lost profits that may arise from or in connection with the use of the information. Past performance is not necessarily a guide to future performance. The disclosures of interest statements incorporated in the Information provided by SMS, report or in newsletter are provided solely to enhance the transparency and should not be treated as endorsement of the views expressed in the report. The analyst for this report certifies that all of the views expressed in this report accurately reflect his or her personal views about the subject company or companies and its or their securities, and no part of his or her compensation was, is or will be, directly or indirectly related to specific recommendations or views expressed in this report.

#### About Us:

Shah Investor's Home Ltd (SIHL) is an ISO 9001:2008 Certified financial Services Company established in 1994 at Ahmadabad, Gujarat. Customer satisfaction is guaranteed through our diversified product portfolio, professional management and customer first attitude. SIHL was the first broking house in Gujarat with membership in National Securities Depository Ltd (NSDL) and was the first broking name providing services in NSE F&O in Ahmedabad. Today, SIHL ranks among the top most players in Gujarat in retail stock broking area with 45 branches, 350 franchisee across India and providing service to more than 1,25,000 clients.